Examination luminaire

HALUX LED 20-1 P SX D15507150





fitted with luminous power Illuminancefield 0,5 m Color Rendering Index (CRI) colour temperatur work equipment connected load mains lead luminaire body weight (net) power consumption usage balance of articulation joints class of protection accessory

norms special features safety order number

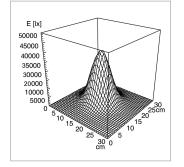
4400 K electronic converter 120V; 50/60Hz 1,8 m (5.9ft) Hospital Grade Plug polycarbonate (PC) 1.4 kg (3.1 lbs) 13 W rocker switch (I/0) at the arm friction

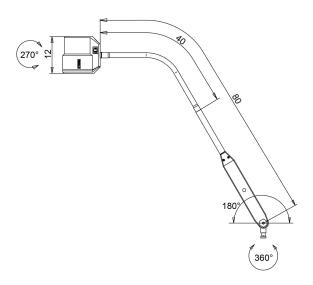
includes rail mount bracket (rail not included

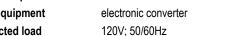
switchable, maintenance free ETL/cETL D15507150 - pure white

light distribution

measuring distance 0.5 m







Waldmann W

ENGINEER OF LIGHT.

1 x LED module 40 000 Lux / 0,5 m Ø 18 cm (7.1") > 93

Ш

EN 60601-1, EN 60601-2-41

Errors and technical changes excepted. Images can vary from original. Photometric and electrical data may vary due to component tolerances.