Arm mounted luminaire TANEO - TNU 2100/950/D # 114461000-00811117



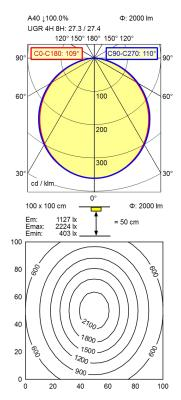
light source work equipment connected load power consumption luminous flux luminous efficiency light color color temperature color rendering inex (CRI) light distribution direct ratio beam angle chromaticity tolerance LED luminance (L65) unified glare rating (4H 8H) system of protection class of protection

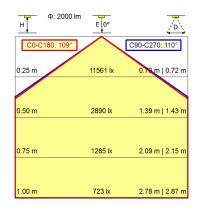
technology operation housing cover weight (net) mains lead fastening decorative contrast side parts LED electronic transformer 100-240V, 50/60Hz, secondary 24V DC approx. 2,000 lm approx. 77 lm/W cold white approx. 5,000K CRI > 90; R9 > 50 direct

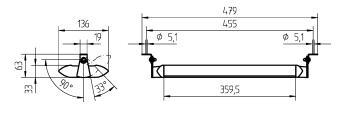
CRI > 90; R9 > 50 direct approx. 100% 110° < 3 SDCM <= 23,000 cd/m² <= 28 IP 20 I with plug-in power supply: Ill without plug-in power supply touch DIM multi-function switch aluminum colored anodized milky; plastic approx. 4.0 lb (1.8 kg) approx. 14.8 ft (4.5m)

screw-down bracket black

light distribution







Waldmann W

ENGINEER OF LIGHT.

Product specifications are for reference only and are subject to change without notice. Images may vary from actual product. Photometric and electrical data may vary due to component tolerances.