



ENGINEER OF LIGHT.

Energy efficiency category A+

I FD

fitted with

fastening

special features

work equipment connected load power consumption luminous flux luminous efficacy Illuminance efficiency factor light colour color rendering index (CRI) consistent white light of glare-free class of protection technology luminaire body lamp cover tubular sections balance of articulation joints weight (net) mains lead

electronic plug-in transformer 100-240 V; 50/60 Hz approx. 8 W approx. 530 lm approx. 66 lm/W 92 lx/W warm white, approx. 3000 K >90 (R9>50) <4 SDCM plastic reflector II with plug-in power supply continuously dimmable aluminium, painted, red screen, clear tubular aluminium section, painted, red friction approx. 0.5 kg (1.1 lb) approx. 3 m (9.84 ft); mains plug US~ConnectionStandard adaptor (accessory), table base (accessory), table clamp (accessory) automatic switchoff adjustable, push button in luminaire head, behaviour at net recovery adjustable

CE



Separate ENEC certification for luminaire and power supply



NEMA 1-15P

illuminance



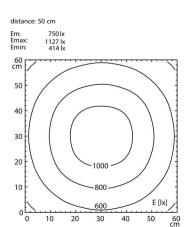
105

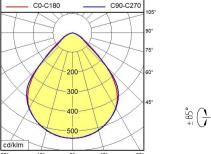
90

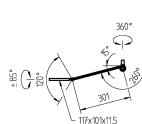
75

60

45







Errors and technical changes excepted. Images can vary from original. Photometric and electrical data may vary due to component tolerances.