# AMADEA® SERIES

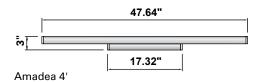
The Amadea® offers an aesthetic design that delivers superior performance for patients and staff. The modular lighting system has a wide-range of applications and fills rooms and corridors with efficient and safe lighting.



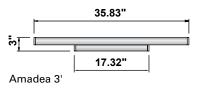
## **FEATURES**

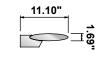
- Extruded aluminum housing and polycarbonate covers are built for highperformance
- Four-way lighting includes indirect, direct exam, night, and an optional reading light
- Assures maximum intensity with T5 HO fluorescent lamps
- Lamps provide 20,000 hours of life and a "warm" 3000K color temperature range
- Night light includes a 7-watt incandescent lamp (Night light requires 120V circuit)

- Electronic ballasts increase energy efficiency, provide flicker-free illumination and are pre-wired for convenient installation
- Available in 48" and 36" length models
- Total lumen output is 9000 lumens for the 2x39-watt (36") version and 12000 lumens for the 2x54-watt (48") version when equipped with an optional reading light
- 5-year limited warranty
- Silver finish
- 120-277V is standard









#### ORDERING INFORMATION: AMADEA® SERIES

Description	Watts	Night Light 7W	Reading Light 24W	Direct/Indirect Switching	Part Numbers				
Healthcare Room Wall Mount (WLS 4' Fixture):									
Amadea® Bed	54/54	Yes	Yes	Yes	D13-929-000				
Amadea® Bed	54/54	Yes	No	Yes	D13-946-000				
Amadea® Bed	2x54	Yes	Yes	No	D14-287-000				
Amadea® Bed	2x54	Yes	No	No	D14-273-000				
Healthcare Room Wall Mount (WSS 3' Fixture):									
Amadea® Bed	39/39	Yes	Yes	Yes	D13-945-000				
Amadea® Bed	39/39	Yes	No	Yes	D13-579-000				
Amadea® Bed	2x39	Yes	Yes	No	D14-288-000				
Amadea® Bed	2x39	Yes	No	No	D14-289-000				
Corridor Ceiling Mount (4' Fixture):									
Amadea® C	2x54	-		No	D14-125-000				
Corridor Wall Light (4' Fixture):									
Amadea® W	2x39	-	-	No	D14-944-000				
Accessories									
Set of Two 39W Rep		D68-891-000							
Set of Two 54W Rep		D68-890-000							
(1) Incandescent 7W	D68-888-000								
(1) Fluorescent 24W Reading Light Replacement Lamp D68-892-000									

# VANERA® SERIES

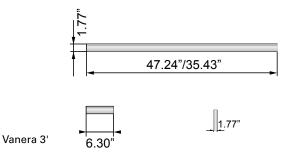
The Vanera® is one of our most innovative lights that has been designed to deliver illumination to healthcare facilities with simple elegance. The Vanera's unique microprism technology provides broad, even light distribution. This wide-angle distribution gives better light illumination in corridor applications which helps eliminate shadows.



# **FEATURES**

- Unobtrusive, seamless integration with the architecture
- Minimal reflection and excellent glare reduction
- Utilizes unique microprism technology; wide-angle light distribution with anti-glare technology
- Available in corridor or ceiling models with two 39-watt or 54-watt fluorescent lamps; healthcare room versions (with 39 or 54-watt fluorescent lamps) are also offered

- Available in aluminum or silver painted white polymer
- 5-year limited warranty
- 120-277V is standard





## ORDERING INFORMATION: VANERA® SERIES

Description	Watts LED	Night Light Switching	Direct/ Indirect	Part Numbers			
Healthcare Room Wall Mount:							
Vanera® Bed Eco	54/54	No	Yes	D14-434-000			
Vanera® Bed	54/54	No	Yes	D14-436-000			
Vanera® Bed with Micro Switch	54/54	Yes	Yes	D14-437-000			
Vanera® Bed Eco	39/39	No	Yes	D14-433-000			
Vanera® Bed	39/39	No	Yes	D14-435-000			
Corridor Ceiling Mount:  Vanera® Eco  Vanera®	2x54 2x54	Yes No	No No	D14-438-000 D14-439-000			
Corridor Wall Mount: Vanera® Eco	2x39	No	No	D14-431-000			
Vanera <sup>®</sup>	2x39	Yes	No	D14-432-000			
Accessories							
Set of Two 39W Replacement Lam	D68-891-000						
Set of Two 54W Replacement Lam	D68-890-000						
T-bar Mounting Clips for Drop Ceilin	950-900-260						