Surface-mounted luminaire ACURIA.perfect APA 1450/850/MS

114311000-00806645

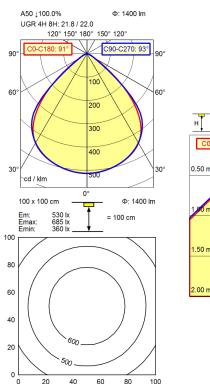
light source work equipment connected load power consumption luminous flux luminous efficiency light distribution beam angle color temperature color temperature color rendering index (CRI) chromaticity tolerance LED glare control luminance (L65) unified glare rating (4H 8H) technology operation housing cover weight (net)


mains lead fastening dimension special features Waldmann W

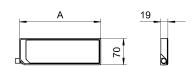
ENGINEER OF LIGHT.

LED without 24 V, DC env. 12 W approx. 1400 lm approx. 117 lm/W direct 91° neutral white approx. 5,000 K >= 80 < 3 SDCM screen <= 5200 cd/m² <= 22 multi-stage switchable external aluminum; anodized; aluminum colored anodized glass screen env. 1.06 kg (2.34 lbs) built-in plug; M12-A-5 snap-fit A=390 mm (15.35") ADVANCED package

light distribution







Product specifications are for reference only and are subject to change without notice. Images may vary from actual product. Photometric and electrical data may vary due to component tolerances.