Surface-mounted luminaire ACURIA.perfect APA 1400/850/MS

light source

work equipment

connected load

luminous flux

beam angle color temperature

glare control

technology

operation

weight (net)

mains lead

fastening

dimension

special features

housing

cover

luminance (L65)

power consumption

luminous efficiency

light distribution

color temperature

color rendering index (CRI)

chromaticity tolerance LED

unified glare rating (4H 8H)

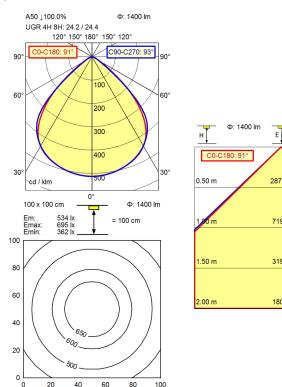
114310000-00806668

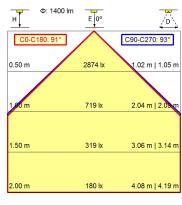


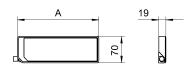
ENGINEER OF LIGHT.

LED without 24 V, DC env. 12 W approx. 1400 lm approx. 117 lm/W direct 91° neutral white approx. 5,000 K >= 80 < 3 SDCM screen <= 11000 cd/m² <= 25 multi-stage switchable external aluminum; anodized; aluminum colored anodized glass screen env. 0.57 kg (1.26 lbs) built-in plug; M12-A-5 snap-fit A=215 mm (8.46") ADVANCED package

light distribution







Product specifications are for reference only and are subject to change without notice. Images may vary from actual product. Photometric and electrical data may vary due to component tolerances.